XWSA19087-3-70-N

Rotary Step Attenuator DC~3GHz, 0~70dB/1dB, 2/10W, N

FEATURES

- High Accuracy
- High Stability
- Rugged Design

APPLICATIONS

- Wireless Communication
- Laboratory Test

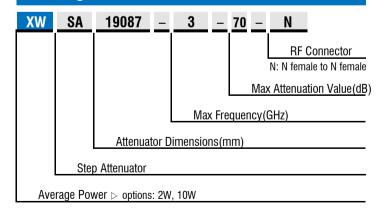
Electrical Specifications

Frequency Range	DC~3GHz
Attenuation Range/Steps	$0\sim$ 70dB in 1dB steps
Attenuation Accuracy	± 0.8 dB (Att. ≤ 60 dB)
	± 1.5 dB (Att. >60dB)
VSWR	1.45 max
Insertion Loss	1.2 max.
Impedance	50 Ohms
Average Power	2W or 10W
Peak Power	100 Watts
	(5µs pulse width, 2% duty cycle)

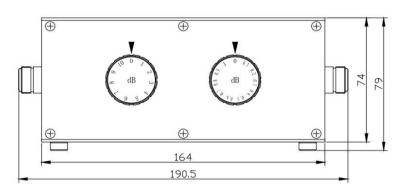
Mechanical Specifications

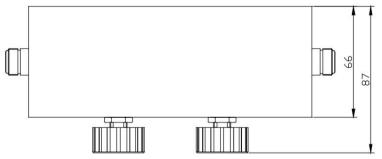
Connector	N female to N female
Connector Material	Brass Nickel Plated
Female Pin	Beryllium Copper, Gold Plated
Housing	Aluminum, Blue Paint
Temperature Range	-20℃~+85℃
Weight	1kg
Size	190.5×87×79mm
RoHS Status	RoHS Compliant
Out of the Information	

Ordering Information



Outline Drawings[mm]





- * XWSA19087-3-70-N becomes: 10WSA19087-3-70-N, when average power 10W is desired.
- * XWSA19087-3-70-N becomes: **2WSA19087-3-70-N**, when average power 2W is desired.