

XWSA62106-12.4-90-S

Rotary Step Attenuator DC~12.4GHz, 0~90dB/10dB, 2/10W, SMA

FEATURES

- Small Size
- High Accuracy
- High Stability
- Rugged Design

APPLICATIONS

- Wireless Communication
- Laboratory Test


Electrical Specifications

Frequency Range	DC~12.4GHz
Attenuation Range/Steps	0~90dB in 10dB steps
Attenuation Accuracy	± 1.5 dB
VSWR	1.6 max.
Insertion Loss	1.0 max.
Impedance	50 Ohms
Average Power	2W or 10W
Peak Power	200 Watts
	(5us pulse width 1% duty cycle)

Mechanical Specifications

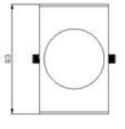
Connector	SMA Female
Connector Material	Brass Nickel Plated
Female Pin	Beryllium Copper, Gold Plated
Housing	Aluminum, Anodic Oxidation
Temperature Range	0°C∼+54°C
Weight	525g
Size	62×106×83mm
RoHS Status	RoHS Compliant
Ordering Information	

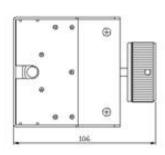
Ordering Information

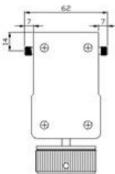




Outline Drawings[mm]







2WSA62106-12.4-90-\$ when frequency range DC~12.4GHz, 0~90dB attenuation range in 10dB steps, average power 2W, SMA connectors, are desired.

* XW SA62106-12.4-90-S becomes:

10WSA62106-12.4-90-S when frequency range DC~12.4GHz, 0~90dB attenuation range in 10dB steps, average power 10W, SMA connectors, are desired.

^{*} XW SA62106-12.4-90-S becomes: