TMRJ-HF50G156-1212-2

RF Rotary Joint Slip Ring, Single Channel DC~50GHz, OD 56mm, 2.4mm female

FEATURES

- Low Contact Resistance
- Large Volume Data Transmission without Delay
- Long Lifetime

APPLICATIONS

- Radar Antennas
- Satellite Communication Systems
- Medical Treatment Equipment
- Robotics

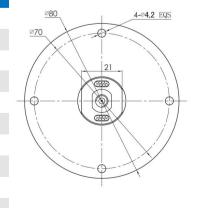


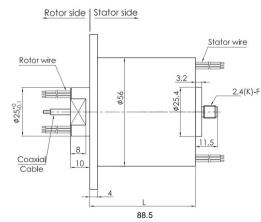
Electrical Specifications[Rotary Joint]	
Frequency	DC~50GHz
VSWR	1.3 max@DC~10GHz
	1.4 max@10~18GHz
	1.7 max@26.5~50GHz
VSWR Ripple	0.05 max@DC~26.5GHz
	0.2 max@26.5~50GHz
Insertion Loss	1dB@DC~26.5GHz
	2dB@26.5~50GHz
Insertion Loss Ripple	0.3dB max@DC~10GHz
	0.5dB max@10~26.5GHz
	0.9dB max@26.5~50GHz
Phase WOW	1° max
Average Power	50W max@1GHz
	15W max@10GHz
	5W max@26.5GHz
	3W max@50GHz
Peak Power	500W max
Protection Degree	IP 40 acc. EN 60529

Protection Degree	IP 40 acc. EN 60529
Mechanical Specificati	ons [Rotary Joint]
Connector Type	2.4mm female
Working Life	10 Million Revs
Rotating Speed	150 rpm max
Starting Torque	0.5N.cm max
Rotating Torque	0.5N.cm max
Connector Axial Load	±0.1N max
Connector Radial Load	$\pm 0.1N$ max
Contact Material	PTFE
Operating Humidity	0~85%RH
Operating Temperature	-55°C~+85°C
Storage Temperature	-55°C∼+85°C

Specifications[Slip Ring]	
Voltage Range(power)	0~440VAC/VDC
Voltage Range(signal)	0~240VAC/VDC
Insolution Resistance(power)	≥500MΩ@500VDC
Insolution Resistance(signal)	≥300MΩ@300VDC
Lead Cable Size(power)	AWG#17 Silver-plated teflor
Lead Cable Size(signal)	AWG#22 Silver-plated teflo
Lead Cable Length	Standard 250mm(rotor/state
Dielectric Strength	300VAC@50Hz, 60s
Dielectric Noise	0.01Ω max
z Working Life	10 Million Revs
z Rotating Speed	250 rpm max
Contact Material	Gold-Gold
Housing Material	Aluminum alloy
Temperature	-30°C~+80°C
Operating Humidity	0~85%RH
Torque	0.05N.m+0.01N.m/6 chann
Protection Degree	IP51

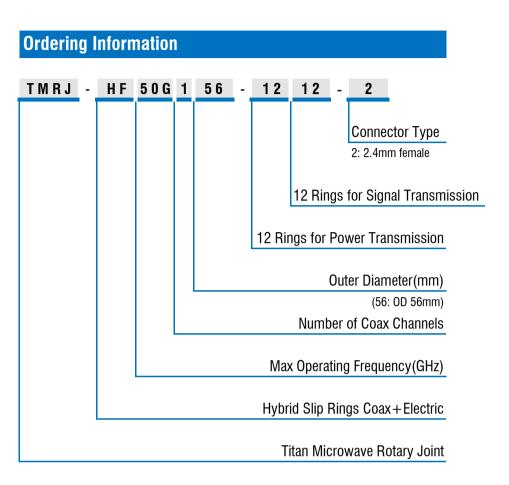
Dimensions[mm]





TMRJ-HF50G156-1212-2

RF Rotary Joint Slip Ring, Single Channel DC~50GHz, OD 56mm, 2.4mm female



♦ Customization is available upon specific requests